# Bimekizumab impact on patient-reported outcomes in patients with moderate to severe hidradenitis suppurativa: Pooled Week 48 results from BE HEARD I&II

Jacek C. Szepietowski,<sup>1,2</sup> Hadar Lev-Tov,<sup>3</sup> Vivian Y. Shi,<sup>4</sup> Sylke Schneider-Burrus,<sup>5</sup> Antonio Costanzo,<sup>6</sup> Koremasa Hayama,<sup>7</sup> Jérémy Lambert,<sup>8</sup> Tom Vaux,<sup>9</sup> Bartosz Lukowski,<sup>10</sup> Robert Rolleri,<sup>11</sup> Alice B. Gottlieb<sup>12</sup>

# Objective

To report the impact of bimekizumab (BKZ) on patient-reported outcomes (PROs) in patients with moderate to severe hidradenitis suppurativa (HS) from the phase 3 BE HEARD I&II studies.

# Introduction

- HS is a chronic, painful inflammatory skin disease which has a substantial negative effect on patients' quality of life. 1,2
- BKZ, a humanised IgG1 monoclonal antibody that selectively inhibits interleukin (IL)-17F in addition to IL-17A, has demonstrated clinical efficacy in phase 3 clinical trials.<sup>3,4</sup>
- Here, we report the impact of BKZ on PROs in patients with moderate to severe HS through Week 48.

#### Methods

- Pooled data from two identically designed, randomised, double-blinded, placebo (PBO)-controlled, multicentre trials (BE HEARD I&II) included an initial (Weeks 0–16) and maintenance (Weeks 16–48) treatment period (**Figure 1**).<sup>3</sup>
- HS Symptom Questionnaire (HSSQ) symptom item mean scores (range: 0 ['no symptom'] to 10 ['symptom as bad as you can imagine'], on a numeric rating scale) are reported to Week 48 for all items: skin pain, itch, smell or odour and drainage or oozing.
- Proportions of patients achieving minimal clinically important difference (MCID) for **Dermatology Life** Quality Index (DLQI; scored 0-30; improvement from baseline score ≥4) are reported at Week 16 and Week 48.
- DLQI domain scores are reported at baseline, Week 16 and Week 48 across six subdomains: symptoms and feelings, daily activities, leisure, personal relationships (scored: 0–6), work and school, and treatment (scored: 0–3).
- Data are reported as observed case (OC).

#### Results

#### Baseline demographics

- Overall, 1,014 patients were randomised to BKZ or PBO (**Figure 1**).
- Across treatment arms, baseline demographics and baseline scores within each of the HSSQ items and DLQI domains were comparable (Table 1, Figure 2, Figure 3).

#### Impact of BKZ on PROs

- At Week 16, greater improvements (i.e. score reductions) from baseline over time were observed in each HSSQ symptom item in patients treated with BKZ vs PBO (Figure 2).
  - From Weeks 16–48, HSSQ item scores were substantially reduced in PBO switchers, with further slight numerical decreases observed in those treated with BKZ from baseline (**Figure 2**).
- At Week 16, greater improvements (i.e. score reductions) from baseline across DLQI domains were seen in patients treated with BKZ vs PBO (**Figure 3**).
  - DLQI domain scores were markedly reduced from Weeks 16–48 in Week 16 PBO switchers, with further numerical improvements observed in those treated with BKZ from baseline (Figure 3).
- At Week 16, MCID in DLQI was achieved in a greater proportion of patients treated with BKZ vs PBO (**Figure 4**).
  - At Week 48, the proportion of patients treated with BKZ from baseline achieving MCID in DLQI increased further numerically, with Week 16 PBO switchers attaining similar proportions (Figure 4).

# Conclusions

Bimekizumab-treated patients demonstrated clinically meaningful improvements in HRQoL and HS symptoms from baseline to Week 16, with improvements maintained or further improved to Week 48.

Patients who switched from placebo to bimekizumab at Week 16 achieved similar improvements to Week 48 as those who received bimekizumab from baseline.

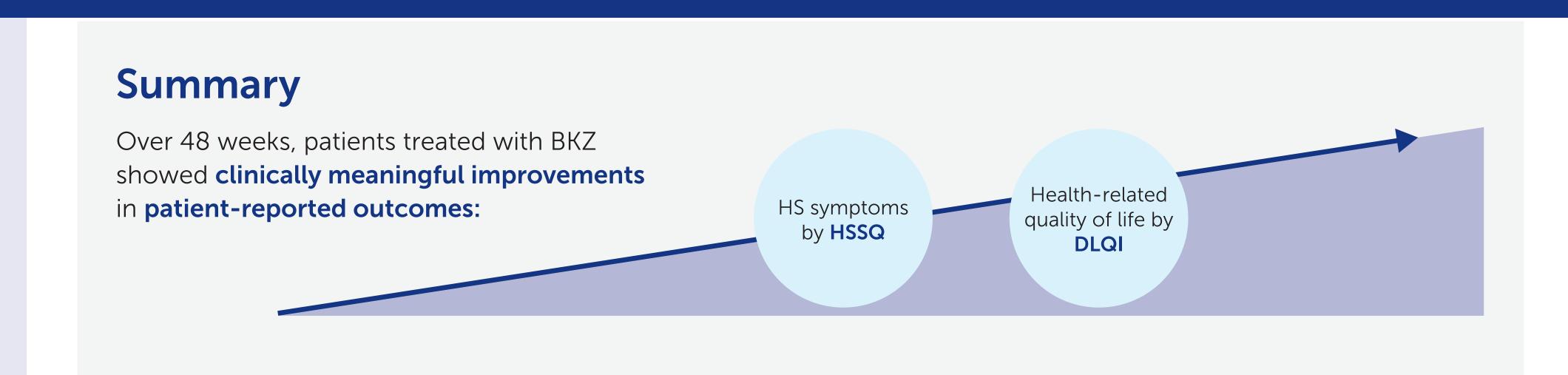
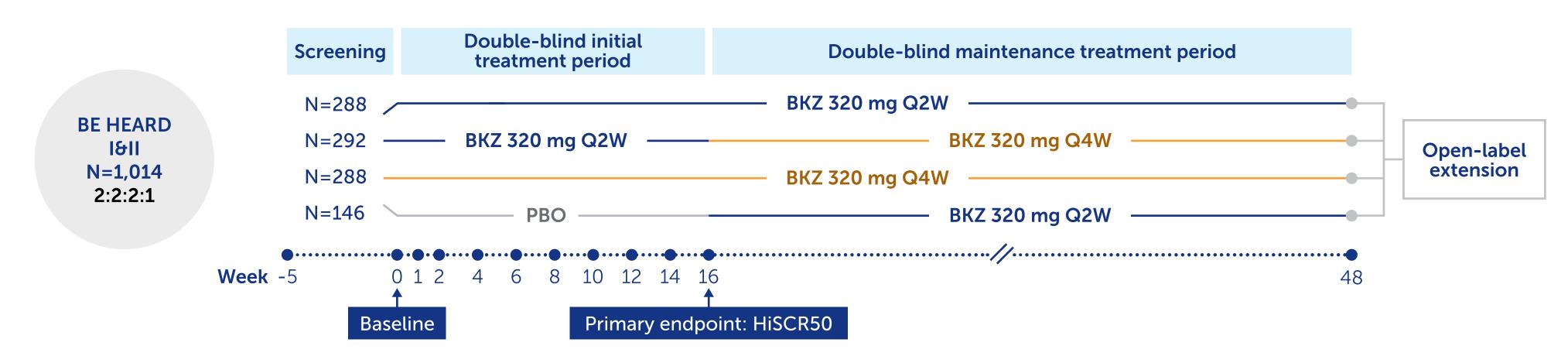


Figure 1 Study design



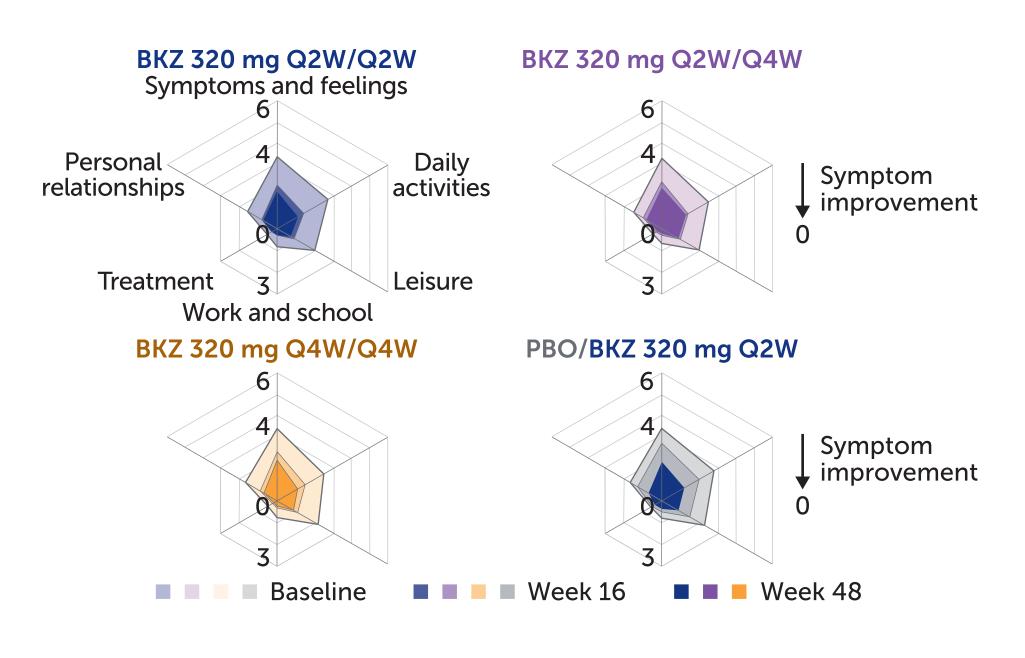
At baseline, 1,014 patients with moderate to severe HS were randomised 2:2:2:1 to BKZ 320 mg Q2W to Week 48, BKZ 320 mg Q4W to Week 48, BKZ 320 mg Q2W to Week 16 then BKZ 320 mg Q4W to Week 48.

#### Table 1 Baseline characteristics

	BKZ 320 mg Q2W/Q2W N=288	<b>BKZ 320 mg Q2W/Q4W</b> N=292	<b>BKZ 320 mg Q4W/Q4W</b> N=288	<b>PBO/BKZ 320 mg</b> N=146
<b>Age (years)</b> , mean $\pm$ SD	36.8 ± 12.4	37.0 ± 12.4	35.8 ± 11.6	37.3 ± 12.8
Sex, female, n (%)	152 (52.8)	174 (59.6)	175 (60.8)	75 (51.4)
<b>BMI (kg/m²)</b> , mean $\pm$ SD	32.7 <u>+</u> 8.6	32.7 <u>+</u> 7.9	33.8 <u>+</u> 7.9	33.1 ± 8.3
Racial group, white, n (%)	232 (80.6)	233 (79.8)	224 (77.8)	119 (81.5)
Weight (kg), mean ± SD	96.7 <u>+</u> 25.6	95.9 <u>+</u> 24.0	99.0 <u>+</u> 23.6	97.5 <u>+</u> 24.3
Duration of HS (years), mean $\pm$ SD	7.6 ± 7.4	8.3 ± 7.7	7.3 ± 7.3	9.8 ± 9.4
<b>AN count</b> , mean <u>+</u> SD	14.7 <u>+</u> 11.6	17.2 ± 16.8	17.7 ± 20.9	14.4 ± 10.0
<b>DT count</b> , mean $\pm$ SD	3.8 ± 4.4	3.8 ± 4.4	3.3 ± 4.1	3.4 ± 3.8
Hurley Stage, n (%)				
II	166 (57.6)	160 (54.8)	160 (55.6)	79 (54.1)
III	122 (42.4)	132 (45.2)	128 (44.4)	67 (45.9)
<b>DLQI Total score</b> , mean <u>+</u> SD	11.2 ± 6.5	10.8 ± 6.7	11.7 ± 7.4	12.2 ± 7.1
HSSQ symptom item scores, mean $\pm$ SE			· 	
Skin pain	5.8 <u>+</u> 0.1	5.8 <u>+</u> 0.1	5.8 <u>+</u> 0.1	5.8 ± 0.2
Itch	4.9 <u>+</u> 0.2	4.8 <u>+</u> 0.2	5.1 ± 0.2	5.0 ± 0.2
Smell or odour	4.6 <u>+</u> 0.2	4.6 <u>+</u> 0.2	4.7 ± 0.2	$4.7 \pm 0.3$
Drainage or oozing	5.0 ± 0.2	5.1 <u>+</u> 0.2	5.0 ± 0.2	5.1 ± 0.2
<b>Baseline antibiotic use</b> , n (%)	29 (10.1)	28 (9.6)	18 (6.3)	11 (7.5)

Randomised pooled set; baseline characteristics evaluated at Week 0.

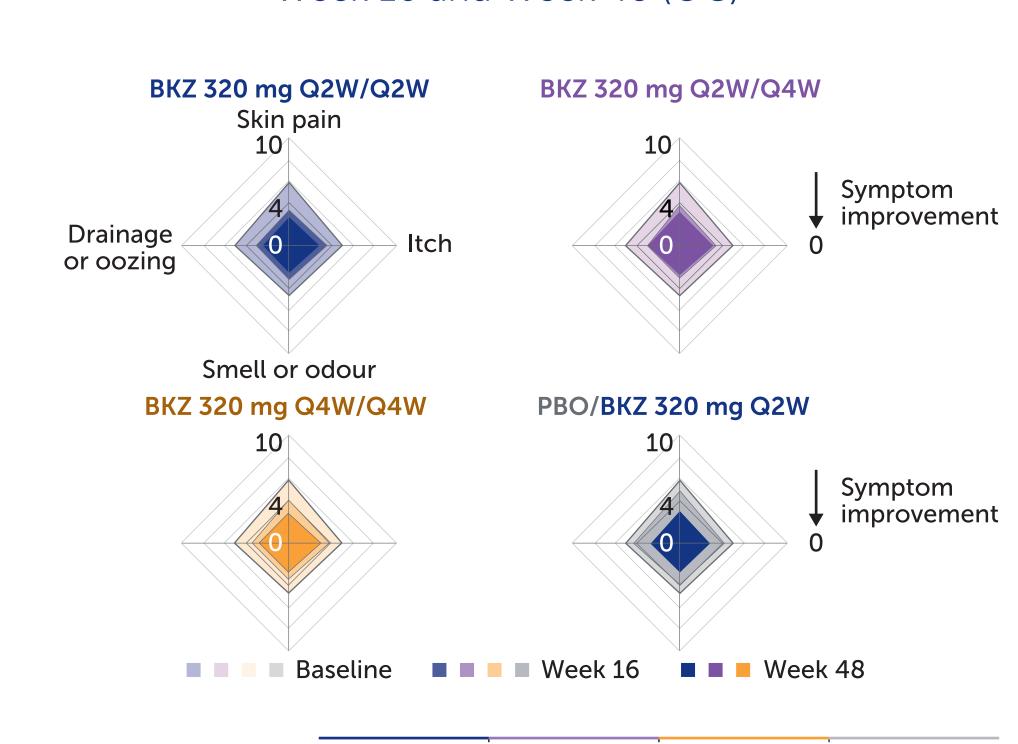
Figure 3 DLQI domain scores at baseline, Week 16 and Week 48 (OC)



n-values for DLQI assessment:	BKZ Q2W/ Q2W	BKZ Q2W/ Q4W	BKZ Q4W/ Q4W	PBO/BKZ Q2W
Baseline	283	285	285	143
Week 16	257	263	257	135
Week 48	203	209	193	101

The total number of patients initially randomised to each treatment group were as follows: BKZ Q2W/Q2W: 288; BKZ Q2W/Q4W: 292; BKZ Q4W/Q4W: 288; PBO/BKZ Q2W: 146. The variable 'n' represents the number of patients undertaking DLQI assessment at each timepoint across treatment arms. Symptoms and feelings, daily activities, leisure and personal relationships domains are scored 0-6; work and school, and treatment subdomains are scored: 0-3.

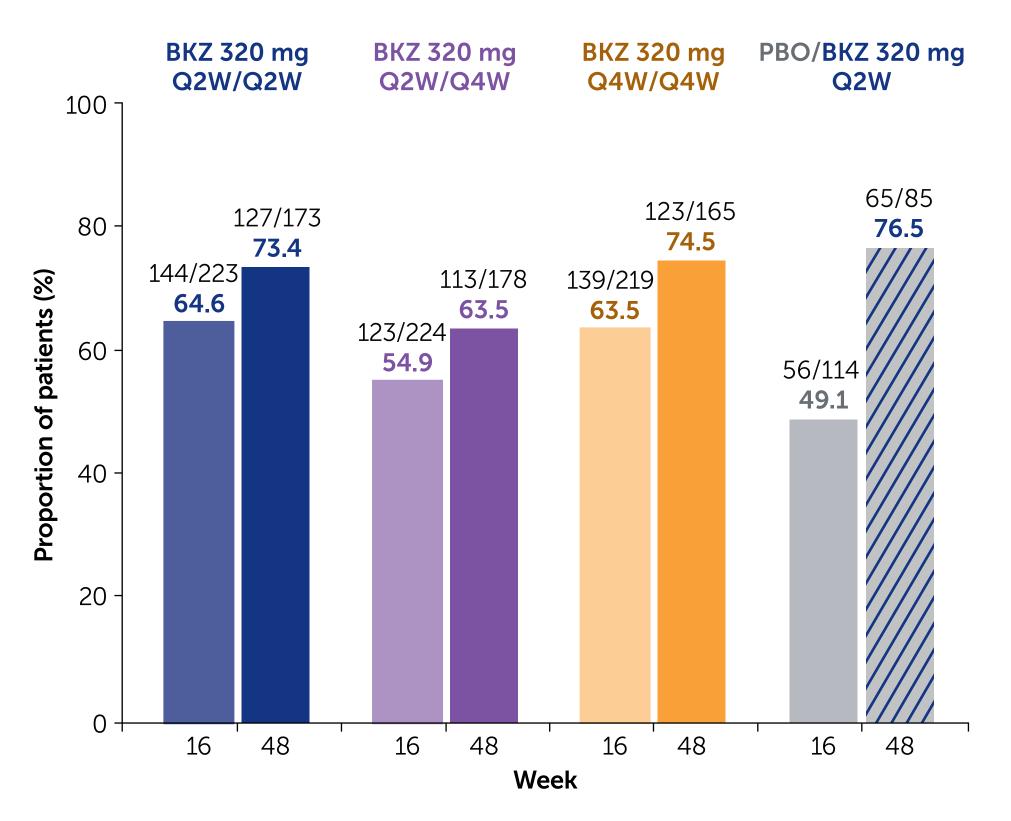
Figure 2 HSSQ mean scores by item at baseline, Week 16 and Week 48 (OC)



n-values for HSSQ assessment:	BKZ Q2W/ Q2W	BKZ Q2W/ Q4W	BKZ Q4W/ Q4W	PBO/BKZ Q2W
Baseline	285	284	285	144
Week 16	256	262	257	135
Week 48	203	209	193	101

The total number of patients initially randomised to each treatment group were as follows: BKZ Q2W/Q2W: 288; BKZ Q2W/Q4W: 292; BKZ Q4W/Q4W: 288; PBO/BKZ Q2W: 146. The variable 'n' represents the number of patients undertaking HSSQ assessment at each timepoint across treatment arms.

# Figure 4 Proportion of patients achieving MCID for DLQI at Week 16 and Week 48 (OC)



MCID in DLQI is defined as a  $\geq$ 4-point improvement (reduction) from baseline in DLQI Total score, in patients with a baseline score of  $\geq$ 4. Across treatment groups, the total number of patients with a baseline total score in DLQI of  $\geq$ 4 was as follows: BKZ Q2W/Q2W: 249; BKZ Q2W/Q4W: 247; BKZ Q4W/Q4W: 245; PBO/BKZ Q2W: 125. OC n/Nsub denominator represents number of patients with a DLQI Total score assessment in the given week, and percentages were calculated accordingly.

AN: abscess and inflammatory nodule; BKZ: bimekizumab; DLQI: Dermatology Life Quality Index; DT: draining tunnel; HS: hidradenitis suppurativa; HSQ: Placebo; PRO: patient-reported outcome; SD: standard deviation; SE: standard error; Q2W: every 2 weeks; Q4W: every 4 weeks.

Institutions: <sup>1</sup>Department of Dermatology, Venereology and Allergology, Wroclaw Medical University, Wroclaw, Poland; <sup>2</sup>European Hidradenitis Suppurativa Foundation (EHSF), Dessau, Germany; <sup>3</sup>Dr. Phillip Frost Department of Dermatology, University of Washington, Seattle, Washington, USA; <sup>5</sup>Center for Skin Surgery, Havelklinik, Berlin, Germany; <sup>6</sup>Dermatology, Nihon University School of Medicine, Tokyo, Japan; <sup>8</sup>UCB, Colombes, France; <sup>9</sup>UCB, Slough, UK; <sup>10</sup>Vedim/UCB, Warsaw, Poland; <sup>11</sup>UCB, Morrisville, North Carolina, USA; <sup>12</sup>Department of Dermatology, The Icahn School of Medicine at Mount Sinai, New York, USA.



References: 'Garg et al. J Am Acad Dermatol 2020;82;366-76; 'Kaur et al. Skin Health Dis 2023;3:e214; 'Kimball et al. Lancet 2024;403(10443):2504-19 (NCT04242446, NCT04242446, NCT04242448); 'Adams et al. Front Immunol 2020;11:1894. Author Contributions: Substantial contributions to study conception/design, or acquisition/analysis/interpretation of data: JCS, HL, VYS, SSB, AC, KH, JL, TV, BL, RR, ABG; Drafting of the publication; JCS, HL, VYS, SSB, AC, KH, JL, TV, BL, RR, ABG; Final approval of the publication: JCS, HL, VYS, SSB, AC, KH, JL, TV, BL, RR, ABG; Final approval of the publication: JCS, HL, VYS, SSB, AC, KH, JL, TV, BL, RR, ABG; Drafting of the publication, or reviewing it critically for important intellectual content: JCS, HL, VYS, SSB, AC, KH, JL, TV, BL, RR, ABG; Drafting of the publication; JCS, HL, VYS, SSB, AC, KH, JL, TV, BL, RR, ABG; Drafting of the publication; JCS, HL, VYS, SSB, AC, KH, JL, TV, BL, RR, ABG; Drafting of the publication; JCS, HL, VYS, SSB, AC, KH, JL, TV, BL, RR, ABG; Drafting of the publication; JCS, HL, VYS, SSB, AC, KH, JL, TV, BL, RR, ABG; Drafting of the publication; JCS, HL, VYS, SSB, AC, KH, JL, TV, BL, RR, ABG; Drafting of the publication; JCS, HL, VYS, SSB, AC, KH, JL, TV, BL, RR, ABG; Drafting of the publication; JCS, HL, VYS, SSB, AC, KH, JL, TV, BL, RR, ABG; Drafting of the publication; JCS, HL, VYS, SSB, AC, KH, JL, TV, BL, RR, ABG; Drafting of the publication; JCS, HL, VYS, SSB, AC, KH, JL, TV, BL, RR, ABG; Drafting of the publication; JCS, HL, VYS, SSB, AC, KH, JL, TV, BL, RR, ABG; Drafting of the publication; JCS, HL, VYS, SSB, AC, KH, JL, TV, BL, RR, ABG; Drafting of the publication; JCS, HL, VYS, SSB, AC, KH, JL, TV, BL, RR, ABG; Drafting of the publication; JCS, HL, VYS, SSB, AC, KH, JL, TV, BL, RR, ABG; Drafting of the publication; JCS, HL, VYS, SSB, AC, KH, JL, TV, BL, RR, ABG; Drafting of the publication; JCS, HL, VYS, SSB, AC, KH, JL, TV, BL, RR, ABG; Drafting of the publication; JCS, HL, VYS, SSB, AC, KH, JL, TV, BL, RR, ABG; Drafting of the publication